
PMEX UPDATE





The scrip is traded below its 50DMA. The RSI resides at 38.

(BRENT	M13/CW	SELL				
oiL	DREIVI	RISK	Entry	Stoploss	Take Profit		
	72.91	0.43%	75.73 - 74.1	76.41	71.28 - 68.14		
The cerin	ic traded held	ow its EODMA T	no PSI rocidos at 20				

The scrip is traded below its 50DMA. The RSI resides at 39.

建造。	GOLD		BUY			
1.05 869.9	GOLD	RISK	Entry	Stoploss	Take Profit	
****	1,972.90	-0.46%	1955 - 1960	1,949.5	1985 - 1996	
	1,372.90	-0.40%	1955 - 1960	1,949.5	1985 - 1996	

If the scrip breaks 1955-1960 then the trade would be reversed

1	GAS	01300		SELL	
	GAS	RISK	Entry	Stoploss	Take Profit
(יי	2.27	0.35%	2.331 - 2.31	2.38	2.225 - 2.15

The scrip 4-hourly 50MA resistence resides at 2.24 while RSI stands at 48.

Fntry Stonloss Take Profit		SELL	DI ATINI INA	DREDIT	
900 7	Take Profit	Stoploss	Entry	PLATINUIVI	PLATINUM
1,002.9 0.39% 1038.39 - 1024 1,045.89 1000 - 990	1000 - 990	1,045.89	1038.39 - 1024	1,002.9 0.39%	

It has 4-hourly 50MA resistance at 1038 while 200DMA support resides at 989. RSI stands at 36.

	SILVER	ALBICO		SELL	
Jes FINE	SILVER	RISK	Entry	Stoploss	Take Profit
1 OUNCE	23.38	-0.88%	23.95 - 23.73	24.16	23.39 - 23.21

The scrip is somewhat risky as its RSI and MACD are showing buying signals but the overall trend is still negative.

COPPER		BUY			
COPPER	Entry	Stoploss	Take Profit		
3.69 1.529	3.5536 - 3.6455	3.53	3.75 - 3.8		

Copper Futures has 4-hourly 50MA resistance near 3.81. RSI stands at 45.

~	COTTON	Mann	BUY				
$\langle \rangle$	COTTON	RISK	Entry	Stoploss	Take Profit		
)	85.25	2.12%	82.28 - 84.26	81.80	86.99 - 87.18		

The scrip has 4-hourly 50MA resistance at 83.14 while 4-hourly 200MA support is at 82.23. 50DMA support is at 81.42. The RSI stands at 54.

DOW	01300		SELL	
DOW	RISK NICH	Entry	Stoploss	Take Profit
 32,975	-0.01%	33250 - 33200	33,299	33000 - 32800

The scrip has 4-hourly 200MA resistance at 33064. RSI stands at 42.

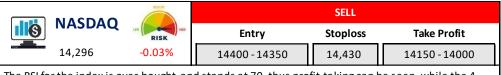


The index has 200 DMA support at 4159. Breaking it would further drag it down. The 50DMA support resides at 4189. RSI stands near 55.

PMEX UPDATE



Take Profit



The RSI for the index is over-bought and stands at 70, thus profit-taking can be seen, while the 4hourly 50MA support is at 14099.

ELID LICD	METER	SELL				
EUR-USD	RISK	Entry	Stoploss	Take Profit		
1.0667	-0.21%	1.075 - 1.071	1.0778	1.06 - 1.055		

The scrip has 4-hourly 50MA resistance at 1.073 while RSI stands at 33.

^{139.86} 0.37% 140.97 140.5 - 140 138 - 137.3 The scrip has 4-hourly at 139.27. Breaking it would further drag it down. RSI stands near 64.

 GBP-USD	MILLIA	BUY			
GBP-03D	RISK	Entry	Stoploss	Take Profit	
1.2404	-0.30%	1.2383 - 1.24	1.2346	1.248 - 1.255	

Entry

The scrip has 50MA resistance at 1,244, RSI stands above 45.

USD-JPY

Major Headlines

Oil Edges Higher on Debt-Deal Progress, China Factory Activity Oil rose as progress on a US debt-deal and expanding factory ceiling vote activity in China overshadowed persistent concerns over the demand outlook. West Texas Intermediate edged above \$68 a federal debt ceiling headed for a crucial vote in Congress, while barrel after losing around 6% over the previous two sessions. The House passed debt-limit legislation, sending the measure to the Senate for consideration as a default deadline looms. A private survey showed a slight expansion of Chinese see more.

Gold rises amid bets on Fed pause in June, debt ceiling in focus Gold prices rose on Thursday, extending a recovery from twomonth lows amid resurgent bets that the Federal Reserve will hold interest rates steady in June, while a bill to raise the U.S. debt ceiling drew closer towards passing after being approved by the House of Representatives. Philadelphia Fed President Patrick Harker said on Wednesday that skipping a rate hike during the June 14 meeting could allow the bank. see more...

Wall St falls as labor data spurs rate hike jitters before debt

U.S. stocks closed down on Wednesday as a deal to raise the unexpectedly strong labor market data rattled investors who fear the Federal Reserve might hike interest rates again in June. he House of Representatives is expected to vote in the data. From a technical perspective, the recent breakdown and evening on a bill to lift the \$31.4 trillion debt limit, a see more...

USD/JPY Price Analysis: Yen recovery stalls above 139.00, bull GBP/USD now moved into a consolidative phase – UOB flag in the spotlight

as it prints the first daily gains in four during early Thursday. In doing so, the Yen pair recovers from the bottom line of a shortterm bull flag formation. That said, the RSI (14) line's rebound pair's latest recovery moves within the flag see more...

EUR/USD trades sideways below 1.0700 ahead of EU inflation data

SELL

Stoploss

EUR/USD is trading modestly flat just below 1.0700, extending its sideways movement in Asia this Thursday. The US debt deal wins the House passage. Traders refrain from placing fresh bets on the pair ahead of the EU inflation data and the US jobs acceptance below the 61.8% Fibonacci retracement see more...

We highlighted vesterday that 'there is room for GBP to USD/JPY picks up bids to refresh its intraday high near 139.50 strengthen further but a sustained rise above 1.2455 is unlikely'. We added, 'any advance is likely part of a higher range of 1.2360/1.2455'. In early London trade, GBP dropped to 1.2350 and then rebounded to 1.2445. Upward momentum from the below-50 region seems to underpin the USD/JPY is beginning to build and we expect GBP to trade with an upward bias today. However, a break of the major see more...

^{*} The risk meter is the graphical representation of the probability of the success of the trading signal.

ECONOMIC CALENDAR



Event	Dates	Time	Currency	Importance	Actual	Forecast	Previous
Manufacturing PMI (May)	31-May-23	6:30 AM	CNY	High Volatility	48.8	51.4	49.2
ECB President Lagarde Speaks	31-May-23	5:30 PM	EUR	High Volatility			
JOLTs Job Openings (Apr)	31-May-23	7:00 PM	USD	High Volatility		9.775M	9.590M
Caixin Manufacturing PMI (May)	1-Jun-23	6:45 AM	CNY	High Volatility		50.3	49.5
Manufacturing PMI (May)	1-Jun-23	1:30 PM	GBP	High Volatility		46.9	46.9
CPI (YoY) (May)	1-Jun-23	2:00 PM	EUR	High Volatility		7.0%	7.0%
ECB President Lagarde Speaks	1-Jun-23	2:30 PM	EUR	High Volatility			
ECB Publishes Account of Monetary Policy Meeting	1-Jun-23	4:30 PM	EUR	High Volatility			
ADP Nonfarm Employment Change (May)	1-Jun-23	5:15 PM	USD	High Volatility		170K	296K
Initial Jobless Claims	1-Jun-23	5:30 PM	USD	High Volatility		235K	229K
ISM Manufacturing PMI (May)	1-Jun-23	7:00 PM	USD	High Volatility		47.0	47.1
Crude Oil Inventories	1-Jun-23	8:00 PM	USD	High Volatility		-1.101M	-12.456M
Average Hourly Earnings (MoM) (May)	2-Jun-23	5:30 PM	USD	High Volatility		0.4%	0.5%
Nonfarm Payrolls (May)	2-Jun-23	5:30 PM	USD	High Volatility		180K	253K
Unemployment Rate (May)	2-Jun-23	5:30 PM	USD	High Volatility		3.5%	3.4%

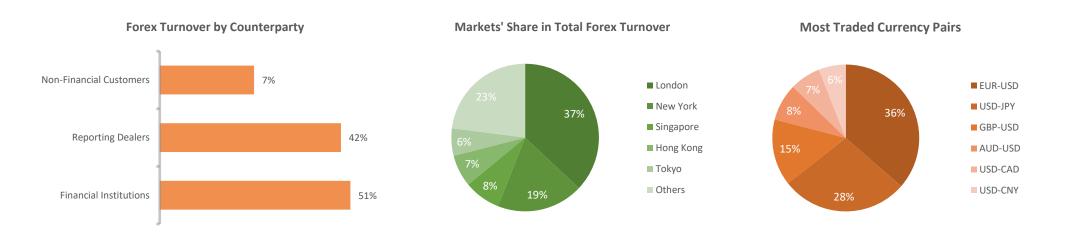
Source: Investing.com

FOREX MARKETS' STATISTICS





Note: This chart shows the normal forex trading times of all the major forex trading centers across the globe in Pakistan Standard Time.



Sources: ACPL Research, Forexmarkethours, Dailyfx, Ig

DISCLAIMER

This report has been prepared by Abbasi and Company (Private) Limited and is provided for information purposes only. Abbasi and Company (Private) Limited (ACPL) is engaged in brokerage business of commodities futures in Pakistan and to provide the trading/ execution facility on Pakistan Mercantile Exchange (PMEX). There is risk of loss in trading in derivatives (futures). The author, directors and other employees of Abbasi and Company (Private) Limited and its affiliates cannot be held responsible for any loss in trading. Futures; futures on margin carries a high level of risk and may not be suitable for all investors. The high degree of leverage can work against the investor/ traders. Before deciding to invest in Commodity derivatives, you should carefully consider your investment objectives, level of experience, and risk appetite. The possibility exists that you could sustain a loss of some or all of your initial investment and therefore you should not invest money that you cannot afford to lose. You should be aware of all the risks associated with futures trading in commodities and other financial products. We take no responsibility for any loss made in investment on any instruments through us. In any event Abbasi and Company (Private) Limited, its affiliates, agents will not be liable to anyone for any loss made or action taken for investment/ trading. Abbasi and Company (Private) Limited, its affiliates, directors and employees cannot be held responsible for any loss in trading due to any problem in connectivity; failure of system; technical problem in the software or any other reason whatever.

All the reports/ recommendations/ trading calls/ opinions are advisory in nature and contains the opinions of the author, which are not to be construed as investment advices. The author, directors and other employees of Abbasi and Company (Private) Limited and its affiliates cannot be held responsible for the accuracy of the information presented herein or for the results of the positions taken based on the opinion

Derivatives trading involve substantial risk. The valuation of the underlying may fluctuate, and as a result, clients may lose their entire original investment. In no event should the content of this research report be construed as an express or an implied promise, guarantee or implication by, or from, Abbasi and Company (Private) Limited that you will profit or that losses can, or will be, limited in any manner whatsoever. Past results are no indication of future performance. The information provided in this report is intended solely for informative purposes and is obtained from sources believed to be reliable. Information is in no way guaranteed. No guarantee of any kind is implied or possible where projections of future conditions are attempted. Investments in securities market are subject to market risks, read all the related documents carefully before investing.

All rights reserved by Abbasi and Company (Private) Limited. This report or any portion hereof may not be reproduced, distributed, or published by any person for any purpose whatsoever. Nor can it be sent to a third party without prior consent of Abbasi and Company (Private) Limited. Action could be taken for unauthorized reproduction, distribution, or publication.

The research analyst, primarily involved in the preparation of this report, certifies that (1) the views expressed in this report accurately reflect his/her personal views about the subject commodity/index /currency pair and (2) no part of his/her compensation was, is or will be directly or indirectly related to the specific recommendations or views expressed in this report.

DISCLOSURE

Following exchange rates are used to convert investment and profit values:

- USD/PKR: 285.4
- JPY/PKR: 2.03

To arrive at our Target Price, Abbasi & Company (Private) Limited uses following methods:

- Technical Analysis
- Fundamental Analysis

Furthermore, profit and returns are inclusive of all expenses including PMEX Fee, ACPL Fee & Sales Tax

RESEARCH DISSEMINATION POLICY

Abbasi & Company (Private) Limited endeavors to make all reasonable efforts to disseminate research to all eligible clients in a timely manner through either physical or electronic distribution such as email, fax mail etc. Nevertheless, all clients may not receive the material at the same time.

PREPARED BY

Muhammad Salman Phone: (+92) 42 38302028 Ext: 116

EXI: 110

Email: salman@abbasiandcompany.com

RESEARCH DEPARTMENT

6 - Shadman, Lahore Phone: (+92) 42 38302028; Ext: 116, 117 Email: research@abbasiandcompany.com web: www.abbasiandcompany.com

HEAD OFFICE

6 - Shadman, Lahore Phone: (+92) 42 38302028 Email: support@abbasiandcompany.com web: www.abbasiandcompany.com